

1945 S. Grove Ave | Ontario, CA





CALL FOR UPDATED PRICING

BROKER BONUS*

TENANT MOVING ALLOWANCE AVAILABLE*

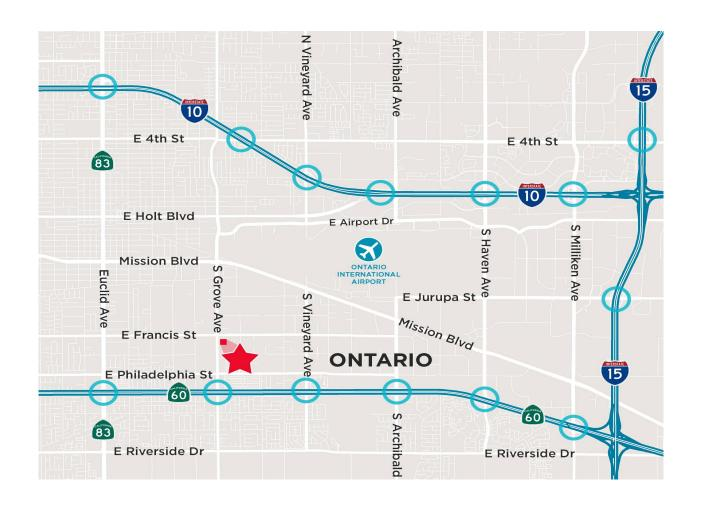
*For Qualified Deals



1945 S. GROVE AVE. | BUILDING 4

GROVE ONTARIO

Map and Building Features




BUILDING FEATURES	
SITE SIZE	±5.51 GROSS ACRES
BUILDING SF	±117,380 SF INCLUDING ±6,206 SF MEZZANINE
OFFICE AREA	±3,272 SF 1ST FLOOR
FIRE PROTECTION	ESFR
ELECTRICAL SERVICE	1,200 AMPS (480/277V) WITH 2,000 AMP UGPS
CLEAR HEIGHT	32'
LOADING DOORS	15 DOCK HIGH (9'X10') 2 GRADE LEVEL (12'X14')
TRUCK COURT	130'
AUTO STALLS	135 STALLS
SPEC TENANT IMPROVEMENTS	6 MECHANICAL PIT LEVELERS LED WAREHOUSE LIGHTING











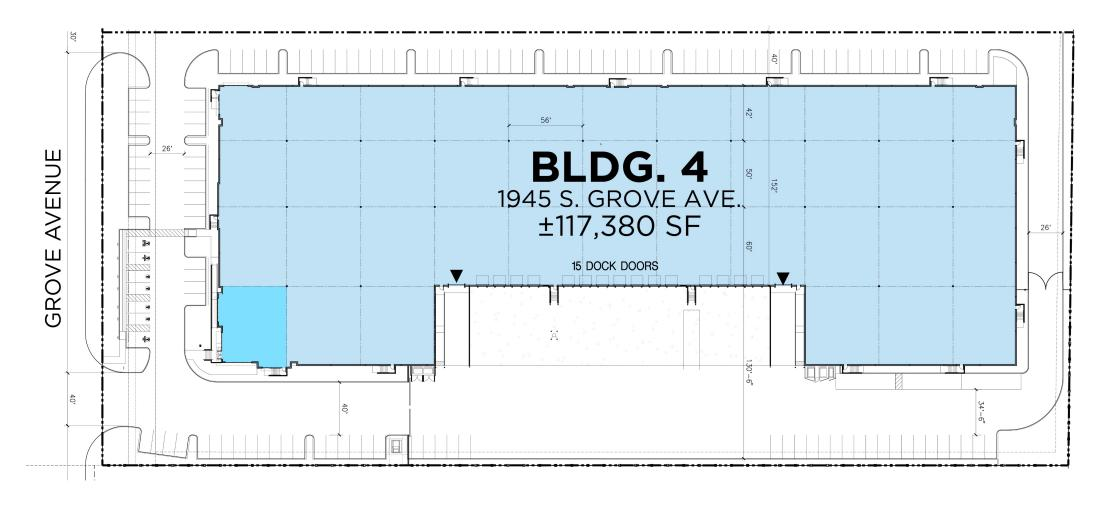






GROVE ONTARIO COMMERCE CENTER

Site Plan





1945 S. GROVE AVE. | BUILDING 4

Radius Map





3.5 Miles to Ontario International Airport



53 Miles

to the Ports of Los Angeles & Long Beach



55 Miles

to Los Angeles International Airport (LAX)



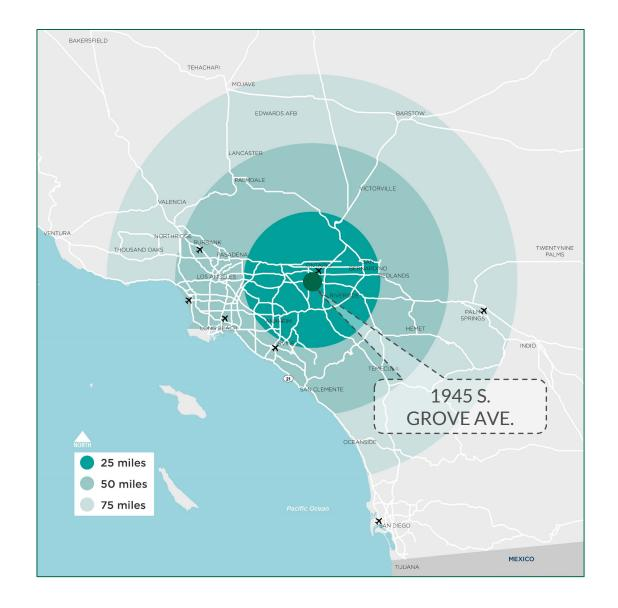
110 Miles

to San Diego



126 Miles

to the U.S./Mexico Border





About us

GLP overview

GLP is a leading global business builder, investor, developer and operator of logistics real estate. We own and operate assets and businesses in 17 countries across Asia, Europe and the Americas. GLP Capital Partners is the exclusive fund manager and investment advisor of GLP, with approximately \$115 billion in assets under management.

Disclaimer

2023 Cushman & Wakefield. All rights reserved. The information contained in this communication is strictly confidential. This information has been obtained from sources believed to be reliable but has not been verified. No warranty or representation, express or implied, is made as to the condition of the property (or properties) referenced herein or as to the accuracy or completeness of the information contained herein, and same is submitted subject to errors, omissions, change of price, rental or other conditions, withdrawal without notice, and to any special listing conditions imposed by the property owner(s). Any projections, opinions or estimates are subject to uncertainty and do not signify current or future property performance.





For more information, please contact:

Phil Lombardo

+1 909 942 4678 phil.lombardo@cushwake.com Lic. #00892477

Andrew Starnes

+1 909 942 4667 andrew.starnes@cushwake.com Lic. #01799801

Cruise Adams

+1 909 942 4641 <u>cruise.adams@cushwake.com</u> CA License 02075368

Cushman & Wakefield of California

901 Via Piemonte, Suite 200 / Ontario, CA 91764 / +1 909 980 7788 / cushmanwakefield.com



